

COUNTRY PROFILE

Spain



Last update: 29-01-2025

SPAIN IN THE WORLD AND IN THE EU

2022, sources: Eurostat and FAO

In 2022, Spain was the largest EU producer of both aquaculture products and fishery production.

(1.000 tonnes)	World	EU-27	Spain	% w orld	% EU-27
Catches	92.050	3.466	752	0,8%	22%
Aquaculture	130.885	1.089	273	0,2%	25%
Total	222.936	4.554	1.025	0,5%	22%

FISHING FLEET

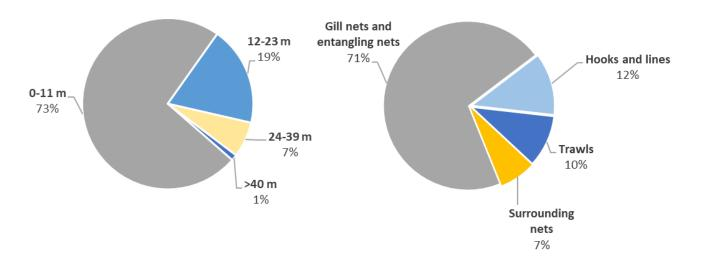
Fleet: 2023, source: EU fishing fleet register - Eurostat Employment: 2022, source: JRC

Vessels (2023)		Dacity 023)	Power (2023)					
Number: 8.548	GT: 3	314.667	KW: 753.364					
TOTAL FTE: 23.379 (2022, source: JRC)								
0-11 m	12-23 m	24-39 m	>40 m					
Jobs (FTE): 21%	Jobs (FTE): 27%	Jobs (FTE): 35%	Jobs (FTE): 17%					

GT: Gross tonnage - KW: Kilowatt - FTE: Full Time Equivalent

The Spanish fishing fleet by length and gear

(% of total number of vessels)







COUNTRY PROFILE

Spain

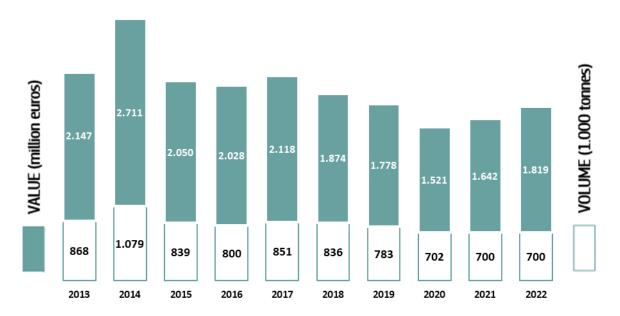
LANDINGS

Source: EUMOFA, based on Eurostat data.

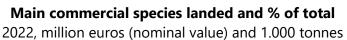
Landings comprise the initial unloading of any fisheries products from on board a fishing vessel in a given Member State. They include aquatic plants and species not destined for human consumption. Landings are recorded in net weight and value, and concern landings made by vessels from EU Member States, Iceland, Norway and the UK.

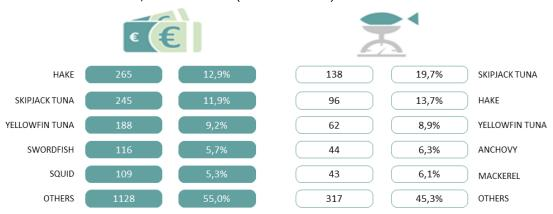
In 2022, 53% of landings in Spain included frozen products, mainly whole/gutted and 47% included fresh products (mainly whole/gutted as well). The remaining quota included salted, smoked and cooked products. As for destination use, they were almost entirely for human consumption, with a small portion being destined for industrial use.

There are 332 fishing ports registered in Spain (source: EU Master Data Register, 31 October 2024).



Total landings. Values are deflated by using the GDP deflator (base=2015)











COUNTRY PROFILE

Spain

AQUACULTURE

Source: EUMOFA, based on Eurostat data.

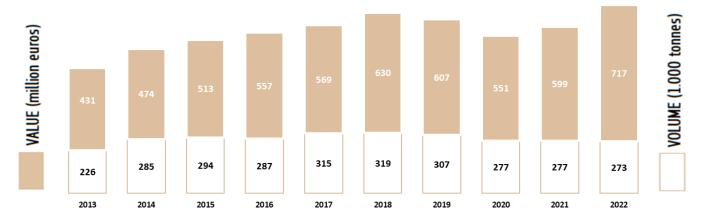
Aquaculture consists in the farming of aquatic (fresh or saltwater) organisms, such as fish, molluscs, crustaceans and aquatic plants. Aquaculture data are reported in live weight equivalent and value.

In 2022, 93% of Spanish production occurred in marine waters, while the remaining 7% in freshwater. The following main production methods were used:

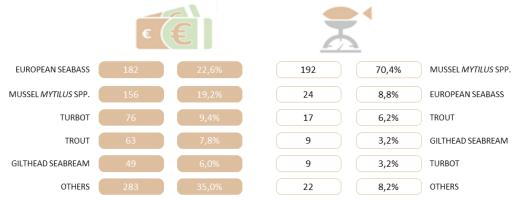
- 71% of production: off bottom in sea and brackish waters;
- 11% of production: in cages in sea and brackish waters;
- 6% of production: tanks and raceways in freshwater;
- 1% of production: in ponds in sea and brackish waters and a slight portion in freshwater (0,002%);

The rest (1%) was farmed on bottom and in recirculation systems mainly in sea and brackish water.

Total production. Values are deflated by using the GDP deflator (base=2015)



Main commercial species farmed and % of total 2022, million euros (nominal value) and 1.000 tonnes









COUNTRY PROFILE

Spain

PRODUCER ORGANISATIONS

Data as of 11-12-2024, source: DG MARE, link

In Spain, **40 producer organisations (POs)** and **2 association of POs** are formally recognized. Their role is to contribute to the achievement of the objectives of the Common Fisheries Policy (CFP) and of the Common organisation of the markets (CMO) through the collective management of their members' activities.

Of the 40 POs, 36 operate in the fishery sector and 4 in aquaculture. Both associations of POs are in the fishery sector.

FIRST SALES

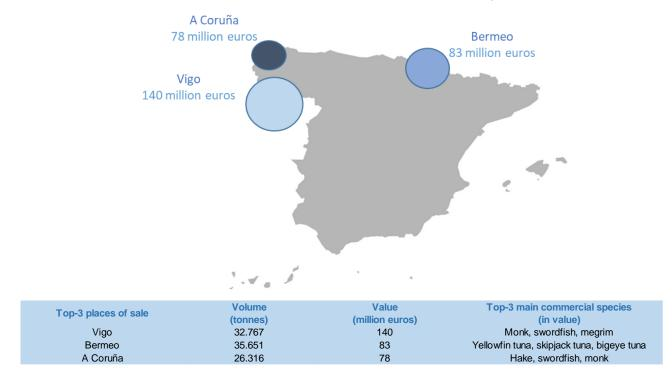
2024, source: EUMOFA

First sales concern the fish that is sold or registered at an auction center or to registered buyers or to producer organizations (PO). First sales may differ from landings since the former do not cover fish that is landed by vessels owned by processing companies or direct sales to processors.

In Spain, 206 places of sale were operating in 2024, of which 102 operating in the Bay of Biscay and Iberian Coast, 73 in the Mediterranean Sea and 31 in outermost regions.

In 2024, total first sales amounted to 398.071 tonnes and 1,42 billion euros.

The top-3 places of sale covered 24% and 21% of total first sales, respectively in volume and value terms.







Spain



WHOLESALE

Wholesale is an intermediary stage in the distribution channel that buys in bulk and sells to resellers (e.g. retailers) rather than to consumers.

The wholesale distribution in Spain is mainly structured through the Food Units of the Mercasa network: 24 wholesale markets, out of which 20 include a fish wholesale market. In 2021, total sales of these 20 markets amounted to 599.934 tonnes, for a value of 4,33 billion euros. The most important fish wholesale markets are Mercabarna (185.883 tonnes for a value of 1,50 billion euros) and Mercamadrid (151.424 tonnes for a value of 1,10 billion euros). (source: Mercasa Informe Anual 2021).

PROCESSING

According to Eurostat-SBS, 25.951 persons were employed in the Spanish fish processing industry in 2022. The sector recorded a value added of 1,15 billion euros, covering 5,5% of the value added of total manufacture of food products.

In 2023, the main products sold were "Prepared or preserved tuna, skipjack and Atlantic bonito, whole or in pieces (excluding minced products and prepared meals and dishes)" and "Molluscs (scallops, mussels, cuttle fish, squid and octopus), frozen, dried, salted or in brine" (source: Eurostat-PRODCOM).

578 companies Net turnover: 7,89 billion euros

(2023, source: Eurostat - SBS)



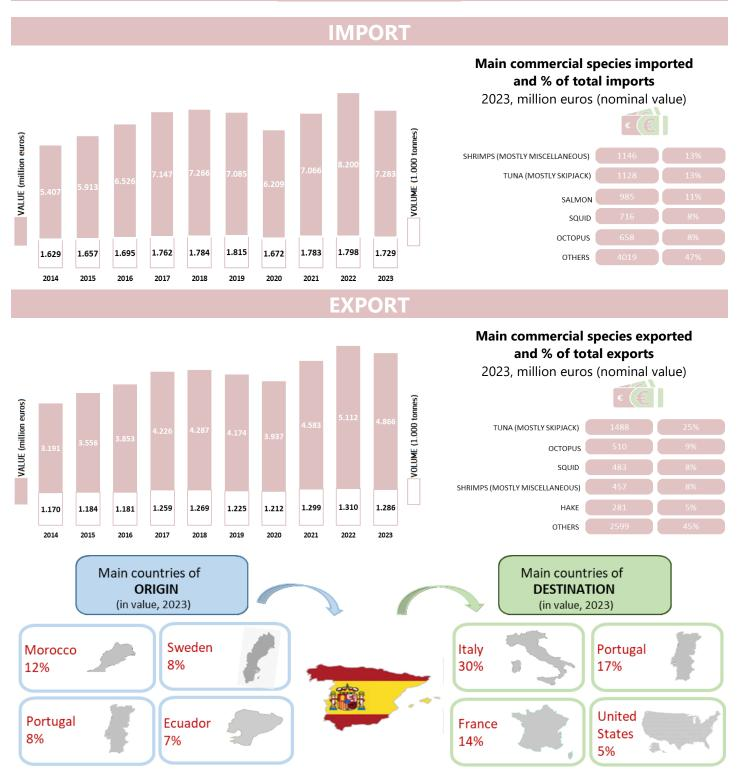
COUNTRY PROFILE



Last update: 29-01-2025







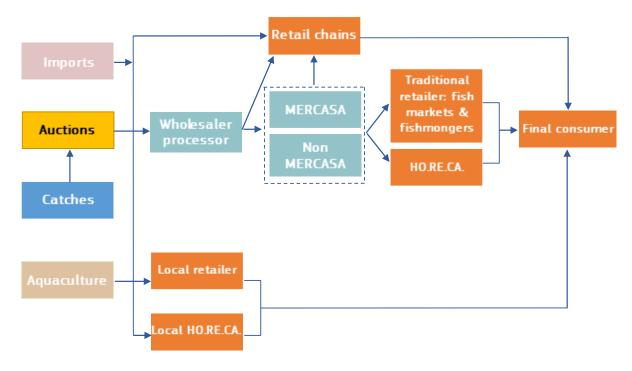






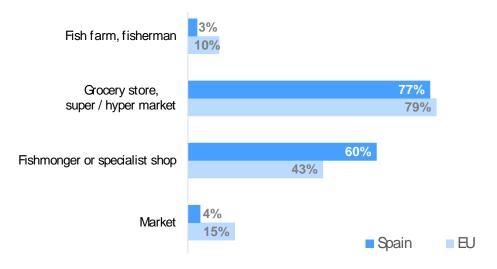
DISTRIBUTION

The supply chain of fisheries and aquaculture products in Spain (source: IDES, University of Cantabria):



MERCASA: Public owned network of food wholesale markets located in all provinces, providing infrastructures to private wholesalers.

Consumer preferences on purchasing channels (source: Eurobarometer, 2021):







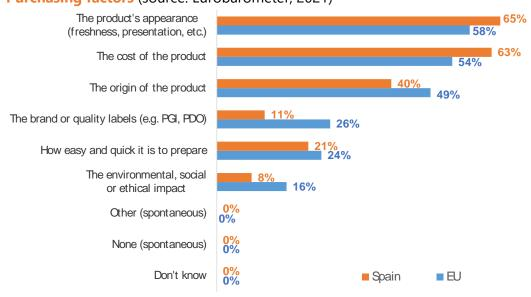


CONSUMPTION

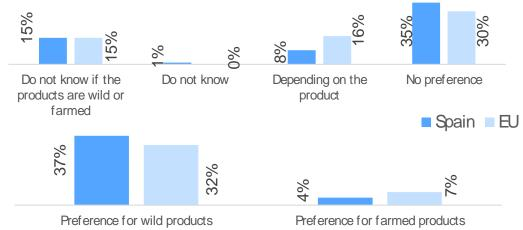
In 2022, apparent consumption was estimated at 41,92 kg per capita, a 2% decrease compared with 2021. The most consumed species were hake, cod, yellowfin tuna, mussel and squid (source: EUMOFA). Regular consumers, namely those who eat fishery and aquaculture products at least once a month, mainly belong to age groups 40-54 and over 55. Young people (15-24) are less inclined to consume fish in Spain, as well as at EU-28 level. However, in this category, regular consumers cover 86% of the total, which is much higher than at EU level (67%, UK included). Spaniards consume especially fresh products and tinned products; loose fish is much more frequently consumed in Spain (92%) than at EU level (68%, UK included) (source: EUMOFA, "EU consumer habits regarding fishery and aquaculture products", 2017).

41,92 kg per capita in live weight equivalent (2022, source: EUMOFA)

Purchasing factors (source: Eurobarometer, 2021)



Preferences regarding wild or farmed product (source: Eurobarometer, 2021)







Spain

Last update: 29-01-2025

THE COUNTRY IN EUMOFA





LANDINGS

Volumes and values are collected from Eurostat – Fishery. They are available on a yearly basis and accessible through simple and advanced tables, as well as through the bulk download facility.

FIRST SALES

Volumes and values are collected from Ministerio de Agricultura, Pesca y Alimentación (MAPA) on a weekly and monthly basis. Weekly data are monitored for a selection of 15 main commercial species and 26 places of sale. Monthly data cover all species sold in Spanish places of sale. Both are accessible through simple and advanced tables, as well as through the bulk download facility. As for monthly first sales, data at disaggregated level are also accessible, through a dedicated advanced table and the bulk download facility.

IMPORT - EXPORT

Volumes and values are collected from Eurostat – COMEXT. Data concern trade flows of all fisheries and aquaculture products as recorded by national customs. They are available on a monthly and yearly basis and accessible through simple and advanced tables, as well as through the bulk download facility.

Volumes and values are collected from Eurostat – Fishery. They are available on a yearly basis and accessible through simple and advanced tables, as well as through the bulk download facility.

AQUACULTURE

WHOLESALE

No data available

PROCESSING

Data are collected from Eurostat – PRODCOM. They concern ex-farm quantities and values of fisheries and aquaculture products sold in the country after being transformed from raw material into final products. They are available on a yearly basis and accessible through simple tables, as well as through the bulk download facility.

CONSUMPTION

Volumes and values of household consumption of fresh fisheries and aquaculture products are collected from Europanel based on panel reporting. Data are monitored for 10 main commercial species + the item "Others", aggregating all other species. Data are available on a monthly and yearly basis and accessible through simple tables and the bulk download facility. Retail prices from online shops are also available, as collected via price-scraper.